

Motion Charge&Go Nx

Technical Data

Made for **≰** iPhone | iPad | iPod 7Nx

5Nx

3Nx

2Nx

1Nx

DNx



Earhook

- 70 dB / 139 dB SPL (ear simulator)
- 63 dB / 134 dB SPL (2 ccm coupler)

ThinTube

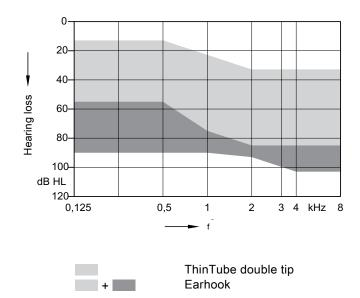
- 61 dB / 130 dB SPL (ear simulator)
- 56 dB / 126 dB SPL (2 ccm coupler)

Motion Charge&Go Nx | Technical Data

Туре	Earhook		ThinTube		
		Tandar .			
	2 ccm coupler	Ear simulator	2 ccm coupler	Ear simulator	
Output sound pressure level		I			
OSPL 90 at 1.6 kHz		137 dB SPL	_	123 dB SPL	
OSPL 90 (Peak)	134 dB SPL	139 dB SPL	126 dB SPL	130 dB SPL	
HFA-OSPL 90	128 dB SPL	_	117 dB SPL	_	
Gain					
FOG at 1.6 kHz		63 dB	_	53 dB	
FOG (Peak)	63 dB	70 dB	56 dB	61 dB	
HFA-FOG	55 dB	_	48 dB	_	
Reference test gain	51 dB	56 dB	40 dB	47 dB	
Frequency, noise and directivity					
Frequency range 7Nx 5Nx / 3Nx / 2Nx / 1Nx	100 - 7500 Hz 100 - 7500 Hz	640 - 7800 Hz 640 - 7800 Hz	100 - 7800 Hz 100 - 7800 Hz	110 - 8800 Hz 110 - 8100 Hz	
Equivalent input noise	16 dB SPL	16 dB SPL	18 dB SPL	18 dB SPL	
Total harmonic distortion at 500 / 800 / 1600 / 3200 Hz	2/2/1/1%	3/2/1/-%	1/1/2/1%	1/2/3/-%	
Tinnitus noiser broadband	70 dB SPL	DIC-GI	70 dB SPL	la l Di	
AI-DI	4.0 dB		4.0 dB		
Inductive coil sensitivity					
MASL (1 mA/m) at 1.6 kHz	-	_	-	_	
HFA MASL (1 mA/m)	_	_	-	_	
HFA SPLITS (left/right)	_	_	_	_	
RSETS (left/right)	_	_	_	_	
HFA SPLIV	_	_	_	_	
Battery					
Battery voltage	1.25 V		1.25 V		
Battery current drain	1.4 mA	1.4 mA	2.0 mA	2.8 mA	
Battery runtime (without streaming)	up to	21 h	up to	21 h	
Battery runtime (incl. 5 h streaming) IRIL IEC 60118-13:2016 Ed. 4.0	up to 19 h		up to 19 h		
700-960 MHz (rating)	user		user		
1400-2000 MHz (rating)	user		user		
2000-2700 MHz (rating)	user		user		
ANSI C63.19-2011					
800-950 MHz (rating)	N	14	N	14	
1600-2500 MHz (rating)		14	M4		

Please find additional information to the values on page "Further Information"

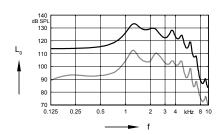
Motion Charge&Go Nx | Fitting Range





Earhook | Basic Data

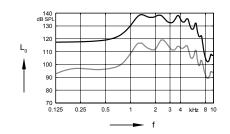
2 ccm coupler



Max. Output sound pressure level (L_i = 90 dB)

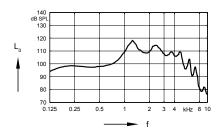
Full on gain (L = 50 dB)

Ear simulator

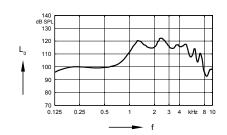


Max. Output sound pressure level (L_i = 90 dB)

Full on gain (L₁ = 50 dB)



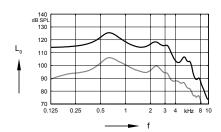
Frequency response (L_| = 60 dB)



Basic acoustic response (L = 60 dB)

ThinTube | Basic Data

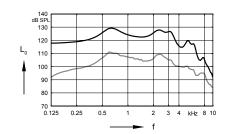
2 ccm coupler



Max. Output sound pressure level (L_i = 90 dB)

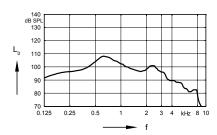
Full on gain (L = 50 dB)

Ear simulator

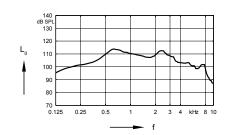


Max. Output sound pressure level (L_i = 90 dB)

Full on gain (L₁ = 50 dB)



Frequency response (L_| = 60 dB)



Basic acoustic response (L = 60 dB)

Motion Charge&Go Nx | Features and Accessories

	7Nx	5Nx	3Nx	2Nx	1Nx
Audiology					
Own Voice Processing (OVP) 1)				_	_
3D Classifier				_	_
Signal processing (channels) / Gain/MPO (handles)	48 / 20	32 / 16	24 /12	16 / 8	16 / 8
Hearing programs	6	6	6	4	4
Sound Clarity					1
HD Spatial	•	•	•	_	_
Extended dynamic range	•	•	•	•	•
Extended bandwidth	•	_	_	_	_
EchoShield	•	_	_	_	_
HD Music (presets)	3	1	_	_	_
eWindScreen binaural 1) 2)	•	•	_	_	_
eWindScreen	•	•	•	•	_
Noise Management					
Speech and noise management (steps)	7	5	3	3	1
SoundSmoothing (steps)	3	3	1	1	
Directional speech enhancement (steps)	3	1			_
Feedback cancellation	•		•	•	•
Speech Quality					
Directionality					
Automatic Directionality	•	•	•	•	•
Narrow Directionality 1)					
Spatial SpeechFocus 1) 3)			_		-
SpeechFocus	•		_	_	_
TwinPhone ¹⁾	•	•	•	_	_
Frequency compression	•	•	•	•	•
Direct Streaming					
Made for iPhone	•	•	•	•	•
Adaptive Streaming Volume 4)	•	•	•	•	•
Tinnitus					
Notched Noise Therapy	•	•	•	_	_
Tinnitus noiser	•	•	•	•	_
Fitting					
Smart Optimizer and Data Logging	•	•	•	•	•
Acclimatization manager	•	•	•	•	•
Performance Guide	•	•	•	•	•
Insitugram	•	•	•	•	•
Learning (classes)	6	3	1	_	_
TeleCare					
Basic Remote Tuning	•	•	•	•	•
Full Live Remote Tuning	•	•	•	•	

¹⁾ req. bilateral fitting

● available ■■■■■ highest feature performance — not available

²⁾ not available in the universal program on 5Nx

³⁾ for 5Nx in Stroll Program or with Spatial Configurator only

⁴⁾ streaming only

Motion Charge&Go Nx | Features and Accessories

	7Nx / 5Nx / 3Nx	2Nx / 1Nx
Style specific features		
Ingress Protection Rating	IP68	IP68
Charging contacts		_
Battery Size		_
Battery door on/off function	_	_
Nanocoated housing	•	•
e2e wireless 3.0	•	•
User controls coupling via e2e	•	•
Wireless programming	•	•
Instrument configurations		
Flat cover	_	_
Rotary volume control	_	_
Push button	•	•
Rocker switch	_	_
Color conversion kit	0	0
Battery door – integrated telecoil		
Battery door – child lock		
Small earhook	0	0
Programming accessories		
ConnexxAir / ConnexxLink	<u> </u>	-/-
NoahLink wireless	•	•
Programming adapter / cable		
Accessories		
miniPocket	0	0
CROS Silk Nx		_
CROS Pure 312 Nx	0	_
CROS Pure Charge&Go Nx	0	_
StreamLine TV	0	0
StreamLine Mic	0	0
Inductive Charger	mandatory	mandatory
Apps		
myControl App	0	0
touchControl App		_

lacktriangle available lacktriangle optional - not available

Further information

Abbreviations

The following abbreviations are used in this datasheet:

OSPL Output Sound Pressure Level HFA High Frequency Average

FOG Full On Gain

MASL Magneto Acoustical Sensitivity Level

SPLITS Coupler SPL for an Inductive Telephone Simulator

RSETS Relative Equivalent Telephone Sensitivity

SPLIV SPL In a Vertical magnetic field

AI-DI Articulation Index - Directivity Index

IRIL Input Related Interference Level

RTF Reference Test Frequency

Standards and additional information

▶ All measurements with the 2 ccm coupler were performed according to ANSI S3.22-2014 and IEC 60118-0:2015 if applicable.

- ▶ All measurements with an ear simulator were performed according to IEC 118-0/A1:1994 and to DIN 45605 (frequency range) if applicable.
- Curves and figures representing FOG are measured with 20 dB reduction and 70 dB SPL input level.
- ▶ Extended frequency range up to 12 kHz for 7Nx devices only.
- ▶ Figures representing Equivalent Input Noise incorporate a moderate expansion.
- ▶ Tinnitus noiser measurement conditions: all tinnitus single frequency sliders in max position, master volume slider in default position (0 dB) and local volume control in default position.
- ▶ Inductive coil sensitivity values, inductive response curves and T ratings apply for instruments with telecoil only.
- ▶ The following acoustic connections / ear pieces were used:
 - Earhook
 - ThinTube
- ▶ The current consumption is measured in reference test setting (RTS) according to the applicable standards. Due to the settling behaviour of hearing instruments supporting RF (radio frequency), the battery current is measured 3 minutes after turning on (note: no pairing).
- ▶ The battery runtime is based on first fit settings using 60% of the fitting range and an ISTS (International Speech Test Signal) input signal at 65 dB SPL (note: pairing established). The actual battery runtime is determined by battery quality, hearing loss, sound environment, usage and activated feature set. Regarding RF usage (Bluetooth streaming) two different conditions are considered.

Special note for instruments with built-in lithium-ion rechargeable battery

▶ The runtime of all lithium-ion rechargeable batteries reduces over time. The estimates are based on fresh lithium-ion rechargeable battery capacity. Under normal operating conditions, the battery will retain up to 80% of its initial capacity after 2 years of use. Please note that battery performance will vary depending on individual usage patterns and environmental conditions.

Made for **ばiPhone** | iPad | iPod "Made for iPod", "Made for iPhone", and "Made for iPad" mean that an electronic accessory has been designed to connect specifically to iPod, iPhone, or iPad, respectively, and has been certified by the developer to meet Apple performance standards. Apple is not responsible for the operation of this device or its compliance with safety and regulatory standards. Please note that the use of this accessory with iPod, iPhone, or iPad may affect wireless performance.



The information in this document contains general descriptions of the technical options available, which do not always have to be present in individual cases and are subject to change without prior notice. The required features should therefore be specified in each individual case at the time of conclusion of the respective contract.

Legal Manufacturer

Signia GmbH Henri-Dunant-Strasse 100 91058 Erlangen Germany Phone +49 9131 308 0

Order No. 03713-99T4-7600 © 07.2019, Signia GmbH All rights reserved

www.signia-hearing.com



№ Warning

Choking hazard posed by small parts.

▶ This instrument is not intended for the fitting of infants, children under 3 years and persons of mental incapacity.



Warning

Instrument has an output sound pressure level of 132 dB SPL or more.

Risk of impairing the residual hearing of the user.

▶ Take special care when fitting this instrument.